

BELLUS SERIES

Zero radius Topmount Single Bowl Model BCS-2522



FEATURES

- Premium grade T-304 stainless steel
- 9" depth 18 gauge
- MegaShield[™] insulation
- True zero radius ledge and bottom
- Brushed satin, rear-set drain 3-1/2" drain opening
- Fits 30" sink base
- Supplied with fasteners and instructions
- cUPC® Listed
- Lifetime Limited Warranty



OPTIONAL ACCESSORIES

Bottom Grid: BG-2600 Cutting Board : CB-3300 Strainer: 190-9180

OVERALL DIMENSIONS	EACH BOWL	CUTOUT SIZE	PACKAGING*	WEIGHT*
25" x 22"	22-1/2" x 16-3/4"	24-1/4″ x 21-1/4″	1/12 pcs.	20/280 lbs.

*Standard packaging: Single boxed /Pallet of single boxed. All dimensions are in inches. Specifications subject to change without notice.

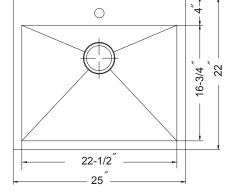
Project/Job name

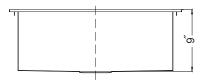
Architect/Engineer

Contractor

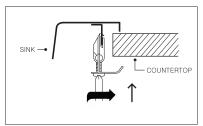
Model

Notes





Installation profile



Qʻty

BCS-2522